
NEW! UPGRADED 4.0 AMP VERSION

CMSH3-20L CMSH3-40L

SURFACE MOUNT LOW FORWARD VOLTAGE SILICON SCHOTTKY BARRIER RECTIFIER 4.0 AMP, 20 AND 40 VOLTS





FEATURES:

- New Upgraded 4.0 Amp Average Forward Current (Upgraded from 3.0 Amps)
- Low Forward Voltage Drop
- Flammability Classification UL94V-0
- High Current Capability
- · Superior Lot To Lot Consistency
- Low Cost
- "C" Bend Construction Provides Strain Relief when mounted on a PC Board
- · High Reliability

DESCRIPTION:

The CENTRAL SEMICONDUCTOR 4.0 Amp Surface Mount Low V_F Silicon Schottky Rectifier is a high quality, well constructed, highly reliable component designed for use in all types of commercial, industrial, entertainment, computer, and automotive applications where high efficiency is required. To order devices on 16mm Tape and Reel (3000/13" Reel), add TR13 suffix to part number.

MARKING CODES:

CMSH3-20L: CS320L CMSH3-40L: CS340L

MAXIMUM RATINGS: (T_A=25°C unless otherwise noted)

	SYMBOL	CMSH3-20L	CMSH3-40L	UNITS
Peak Repetitive Reverse Voltage	V_{RRM}	20	40	V
DC Blocking Voltage	V_{R}	20	40	V
RMS Reverse Voltage	V _{R(RMS)}	14	28	V
 Average Forward Current(T_L=90°C) 	l _O	4.0		Α
* Peak Forward Surge Current (8.3ms)	I _{FSM}	150		Α
Operating and Storage				
Junction Temperature	T_J, T_stg	-65 to +	150	°C
Thermal Resistance	$\Theta_{\sf JL}$	14		°C/W

$\textbf{ELECTRICAL CHARACTERISTICS:} \quad (T_{\mbox{\scriptsize A}} = 25 \mbox{°C unless otherwise noted})$

SY	MBOL	TEST CONDITIONS	MIN	TYP	MAX	UNITS
I_{R}		V_R =Rated V_{RRM}			0.50	mA
I_{R}		V _R =Rated V _{RRM} , T _A =100°C			35	mA
* V _F	=	I _F =4.0A (CMSH3-20L)			0.42	V
* V _F	=	I _F =4.0A (CMSH3-40L)			0.44	V
V_{F}	=	I _F =3.0A (CMSH3-20L)			0.38	V
V_{F}	=	I _F =3.0A (CMSH3-40L)			0.40	V

^{*} Upgraded Specification

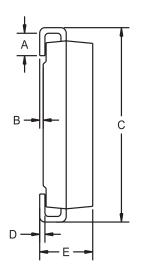
R3 (13-May 2009)

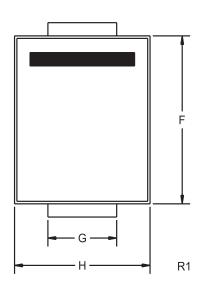


CMSH3-20L CMSH3-40L

SURFACE MOUNT LOW FORWARD VOLTAGE SILICON SCHOTTKY BARRIER RECTIFIER 4.0 AMP, 20 AND 40 VOLTS

SMC CASE - MECHANICAL OUTLINE





DEVICE	MARKING CODE	
CMSH3-20L	CS320L	
CMSH3-40L	CS340L	

DIMENSIONS					
	INCHES		MILLIMETERS		
SYMBOL	MIN	MAX	MIN	MAX	
А	0.030	0.060	0.76	1.52	
В	0.004	0.008	0.10	0.20	
С	0.305	0.320	7.75	8.13	
D	0.006	0.012	0.15	0.31	
E	0.079	0.103	2.00	2.62	
F	0.260	0.280	6.60	7.11	
G	0.108	0.124	2.75	3.15	
Н	0.220	0.245	5.59	6.22	
0140 (DE) (D.1)					

SMC (REV: R1)